

Heaters Designed to Heat Forced-Circulation Air, Gases or Liquids

Circulation heaters provide a ready-made means to install electric heating with a minimal amount of time and labor. This is accomplished by combining heating elements, vessel, insulation, terminal enclosure, mounting brackets and inlet and outlet connections into a complete assembly.

Made from National Pipe Thread (NPT) screw plug or ANSI flange heater assemblies mated with a pressure vessel (tank), circulation heaters are designed to heat forced-circulation air, gases or liquids. Ideal for either in-line or side-arm operations, these assemblies direct fluids past WATROD[™] heating elements, to deliver fast response and even heat distribution.

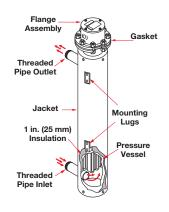
Watlow[®] meets virtually all circulation heater assembly needs with made-to-order units. Watlow circulation heaters can be made from a wide range of heating element sheath materials, wattages, vessel sizes and materials, pressure ratings, terminal enclosures and controls.

Watlow's circulation heaters are available through Watlow *SELECT*®, a program that enables you to quickly identify, configure and receive your thermal products faster and easier than ever before. With *SELECT*, you use a variety of tools to guide your decision, configure products for an exact fit and quickly receive your order. Visit www.watlow.com/select to learn more.

Performance Capabilities

- Watt densities up to 120W/in² (18.6 W/cm²)
- Wattages up to three megawatts
- UL[®] and CSA component recognition up to 690VAC
- Ratings up to ANSI Class 600 pressure class
- Alloy 800/840 sheath temperatures up to 1600°F (870°C)
- Passivated 316 stainless steel sheath temperatures up to 1200°F (650°C)
- Steel sheath temperatures up to 750°F (400°C)





Features and Benefits

Catalog screw plug and flange part numbers

• Provides a wide selection of WATROD elements to meet specific application requirements

Туре	Sizes (in.)
NPT screw plugs	1 ¹ /4, 2 ¹ /2
ANSI flanges	3, 4, 5, 6, 8, 10, 12, 14

ANSI B16.5 Class 150 on 4 or 6 inch FIREBAR element flanges and 3 to 14 inch WATROD element flanges

Meets recognized agency standards

FIREBAR assemblies pack more wattage in a smaller heater bundle

- Replaces larger flanges with round tubular elements, with a smaller package
- Compacted mgO insulation filled elements
- Maximizes dielectric strength, heat transfer and life
- 1 inch (25 mm) thermal insulation rated to 750°F (400°C)
- Reduces heat loss from the vessel

Heavy-gauge steel jacket (shroud)

• Protects thermal insulation and heating vessel and comes with protective primer coating



🚸 WATLOW.

Features and Benefits (Continued)

All catalog units are rated to ANSI pressure Class 150

 Provides pressure vessels (tanks) that are either carbon, 304 or 316 stainless steel

Standard offering includes units rated for up to and including ANSI pressure class 600 (application review required)

- Provides pressure vessels (tanks) available in carbon steel, 304 or 316 stainless steel materials
- Includes schedule 40, standard and 80 pipe used in the pressure vessel construction

Catalog units provided with NPT or ANSI Class 150 nozzle connection

 Makes installation easy. Inlet and outlet nozzle connections are threaded MNPT on 8 in. (203 mm) and smaller tanks. Class 150 flanged connections on 10 in. (254 mm) and larger tanks

Mounting lugs are welded onto the tank wall of all $2^{1/2}$ in. (64 mm) NPT and larger units

• Provides mounting support

General purpose, moisture resistant enclosures available

Offers easy access to terminal wiring

Flange mounting holes

Straddles centerline to comply with industry standards

UL® and CSA component recognition under file numbers E52951 and 31388 respectively

Meets industry safety standards

Typical Applications

Water:

- Deionized
- Demineralized
- Clean
- Potable
- Process
- Industrial water rinse tanks
- Hydraulic oil, crude, asphalt
- · Lubricating oils at API specified watt densities
- Heat transfer oil
- Paraffin
- Caustic cleaners
- Nitrogen, hydrogen and other air/gas systems
- Superheating steam

Options

Terminal Enclosures

General purpose terminal enclosures, without thermostats, are supplied on all Watlow circulation heaters. Moisture and explosion resistant ratings are available to meet specific application needs.

Stand-off Terminal Enclosures

Stand-off terminal enclosures help protect terminal enclosures against excessive temperatures.

ASME Pressure Vessel Code Welding

Flange or screw plug assemblies can be provided with an ASME Section VIII or Section I, Div. I pressure vessel stamp upon request.

Branch Circuits

Branch circuits are designed for 48 amperes per circuit maximum. Contact a Watlow representative for circuit requirements other than those listed in the stock charts.

Certified Enclosures

CSA, ATEX or IECEx certified enclosures protect wiring in hazardous gas environments. These terminal enclosures, covered under CSA file number 61707, ATEX certificate # SIRA 10ATEX 1155X or IECEx certificate # IECEx CSA 09.0010 are available on WATROD flange heaters.

For products that will be installed in hazardous locations, please provide the following information:


- Operating conditions
- Minimum and maximum ambient temperatures for the installation location
- Mounting orientation

Watlow must understand this information so that an appropriate design can be provided.

Thermostats

To provide process temperature control, Watlow offers optional single- and double-pole thermostats. Thermostats are typically mounted in the terminal enclosure. Optional side mounting on vessel also available.

Baffles



Baffles mounted on the heating element bundle enhance and/or modify liquid or gas flow for better heat transfer.

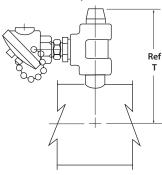
For critical sheath temperature and low flow conditions, baffles may be required.

Contact a Watlow representative for details.

Thermocouples

To sense process or element sheath temperature, ASTM Type J or K thermocouples are available.

Options (Continued) Process Thermocouple in Nozzle (Must specify which nozzle)



Ref. Tank Size	Ref. Nozzle Size	Dimension "A"
1 ¹ / ₄	³ / ₄ NPT	8 ³ / ₁₆
2 ¹ / ₂	1 NPT	8 ³ / ₁₆
3	1 NPT	8 ³ / ₁₆
4	1 ¹ / ₂ NPT	10 ³ /8
5	2 NPT	11 ¹ / ₁₆
6	2 ¹ / ₂ NPT	133/8
8	2 ¹ / ₂ NPT	14 ³ /8

For 10 in. (254 mm) and larger tanks contact your Watlow representative for dimension.

Sheath Materials

The following sheath materials are available on WATROD and FIREBAR heating elements:

Standard Sheath Materials

WATROD	Alloy 800/840 316 SS Steel
FIREBAR	Alloy 800, 304 SS

Made-to-Order Sheath Materials

WATROD	304 SS
	Alloy 600
	Titanium
	Hastelly [®] C276

Wattages and Voltages

Watlow routinely supplies circulation heaters with 120 to 690VAC as well as wattages from 500 watts to one megawatt. If required, Watlow will configure circulation heaters with voltages and wattages outside these parameters.

For more information on special voltage and wattage configurations, contact a Watlow representative.

Protective Steel Jacket (Shroud)

To protect circulation heaters from weather or wash-down conditions, partially welded (standard) outer protective steel jackets are available. Standard steel, or made-to-order 304 or 316 stainless steel or aluminum can be supplied. Jacket diameter is dependent upon thermal insulation thickness.

To order, specify **protective steel jacket**, **material type** and **weatherproof**, if desired.

Passivated Finish

For critical applications, passivation will remove free iron from all wetted surfaces.

Contact a Watlow representative for details.

Gaskets

Rubber, asbestos-free and spiral wound gaskets are available for all heater flange, and inlet and outlet flange sizes. Watlow recommends ordering spares in case replacement becomes necessary.

To order, specify gasket type, flange size/rating and process operating temperature.

Inlet and Outlet Nozzle Connections

All inlet and outlet materials are compatible with the pressure vessel material and pressure class rating.

Vessel sizes from 1¹/₄ to 8 inches are typically configured with Male National Pipe Thread (MNPT) nozzles. Optional NPT and flange sizes can be supplied to mate with existing piping.

10 inch and larger vessels are supplied with Class 150 inlet and outlet flanges. Optional Class 300 or Class 600 can be provided to mate with existing piping.

To order, specify **type**, **size** and **pressure class** rating for both inlet and outlet nozzle/flange connections.

Support Saddles

To mate with an existing installation, customized support saddle(s) and/or mounting lugs are available.

To order, specify **mounting lugs** or **support saddles** and supply a dimensional drawing.

High-Temperature Thermal Insulation

To further minimize heat loss, the pressure vessel's standard one inch thermal insulation wrap may be replaced with thicker and/or higher temperature insulation. For more information, contact your Watlow representative.

To order, specify insulation thickness, standard or high temperature insulation and temperature rating.

Vessels may be supplied with a primer coating without insulation.

To order, specify no insulation.

Pressure Vessels

All catalog pressure vessel (tank) materials consist of standard schedule and 150# class forged fittings and are made from one of the following materials:

- Carbon steel
- 316 stainless steel

All catalog pressure vessels (tanks) are steel unless otherwise noted.

316 stainless steel pressure vessels (tanks) are passivated on all wetted surfaces. Available from assembly stock on $2^{1}/_{2}$ inch NPT and 4 or 6 inch ANSI flange circulation heaters.

Made-to-order units can be made in a variety of materials, flange sizes and pressure classes. Ratings to ANSI class 2500 pressure class are available for high-pressure applications.





Ordering Information



Stock Plug or ANSI Flange Part Number

Insert Part Number

Note: Catalog part numbers include optional enclosures and process sensors. To order optional enclosures or sensors, substitute the appropriate suffix.

Note: Catalog listings include either a general purpose enclosure or moisture/explosion resistant enclosure. Substitute enclosure options are noted.		

- 4 = 40 to 110°F (-1 to 43°C), DPST 5A= 60 to 250°F (16 to 121°C), DPST (FIREBAR)
- 7A= 100 to 500°F (38 to 288°C), DPST (FIREBAR)
- J = Type J process thermocouple in thermowell
- K = Type K process thermocouple in thermowell

4	Sheath Limit Sensor
HJ=	Type J high-limit thermocouple, horizontal mount
TJ=	Type J high-limit thermocouple, vertical/housing at top
BJ=	Type J high-limit thermocouple, vertical/housing at bottom
HK=	Type K high-limit thermocouple, horizontal mount
TK=	Type K high-limit thermocouple, vertical/housing at top
BK=	Type K high-limit thermocouple, vertical/housing at bottom
Note: Heater orientation is critical to accurate sensing of limit conditioners. Use the appropriate code to indicate heater mounting orientations.	



Watlow®, Watlow SELECT® and FIREBAR® are registered trademarks of Watlow Electric Manufacturing Company.

WATROD[™] is trademark of Watlow Electric Manufacturing Company. UL® is a registered trademark of Underwriter's Laboratories, Inc. Hastelloy® is a registered trademark of Haynes International.

Powered by Possibility

To be automatically connected to the nearest North American Technical Sales Office: 1-800-WATLOW2 • www.watlow.com inguiry@watlow.com

International Technical Sales Offices: +43 6244 20129 0 Austria India China +86 21 3532 8532 Italy +33 1 41 32 79 70

Germany +49 7253 9400 0

France

+91 40 6661 2700 +39 02 458 8841 +81 3 3518 6630 Japan Korea +82 2 2169 2600

Mexico +52 442 256 2200 Singapore +65 6773 9488 Spain +34 91 675 1292 +886 7 288 5168 Taiwan UK +44 115 964 0777 HAN-CIR-0720

🎶 WATLOW.

©2020 Watlow Electric Manufacturing Company all rights reserved.